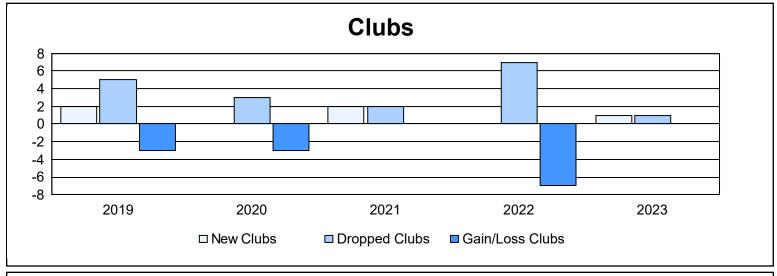
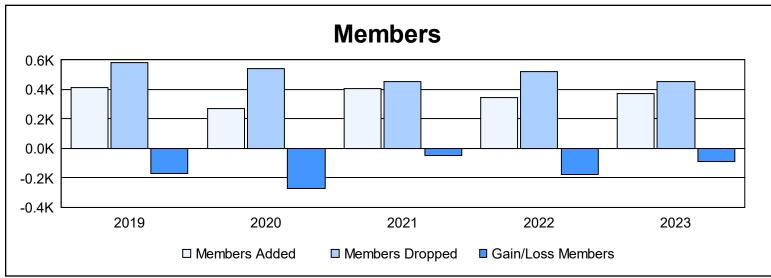
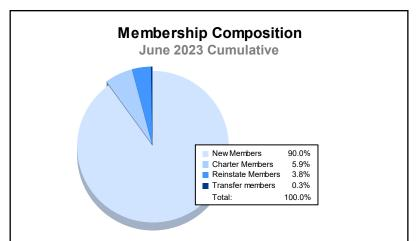
District 356 F

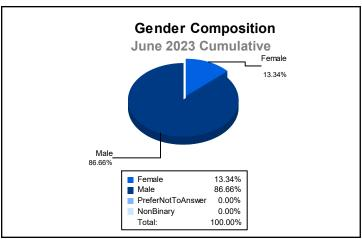
As of June 2023 Cumulative

Year	New Clubs	Dropped Clubs	Gain/ Loss Clubs	New Members	Charter Members	Reinstate Members	Transfer Members	Total Member Added	Total Members Dropped	Gain/ Loss Members
2018-2019	2	5	-3	355	44	11	3	413	582	-169
2019-2020	0	3	-3	242	3	18	8	271	541	-270
2020-2021	2	2	0	284	83	41	0	408	454	-46
2021-2022	0	7	-7	320	6	14	4	344	520	-176
2022-2023	1	1	0	333	22	14	1	370	456	-86
Average	1	4	-3	307	32	20	3	361	511	-149









MBR0065 Page 2 of 2 12/8/2023 4:45:18PM